# JPMorgan SAR Global Bond Fund

- The Fund invests primarily in international bonds of developed markets
- . The Fund is therefore exposed to interest rate risk which may affect the price of bonds, currency, liquidity and credit risks.

Denominated currency and NAV per

- Investors may be subject to substantial losses
- Investors should not solely rely on this document to make any investment decision.

### **Fund overview**

#### Investment objective

To provide investors with long term capital growth in US dollar terms through a portfolio consisting primarily of international bonds of developed markets.

#### **Expertise**

#### **Fund Manager**

Myles Bradshaw, Iain Stealey, Linda Raggi, Arjun Vij, Seamus Mac Gorain, Andreas Michalitsianos

Class A: USD 21.18

Class B: USD 24.67

Class C: USD 10.82

unit

Trustee Cititrust Limited

Year end

Dealing

#### **Fund Information**

Fund base currency

USD

Total fund size (m) USD 769.0

SEDOL

Class A : 6130439

Class B : B12W4W0 Class C : BYNJXK2

ISIN code

Class A: HK0000013794 Class B: HK0000013802

Class C : HK0000271061 Bloomberg code

Class A : JFSRGLB HK Class B : JFSRGBB HK

Class C : JFSRGBC HK

Holdings (as at end November 2022)

1101011190 (40 41 0114 11010111201 2022)	
TOP 10	%
US TREASURY N/B 0.25 15 APR 2023	8.3
US TREASURY N/B 4.125 31 OCT 2027	5.8
CHINA GOVERNMENT BOND 2.75 17 FEB 2032 SER:INBK	4.5
SPGB 2.55 10/31/32	4.1
BONOS Y OBLIG DEL ESTADO 4.4 31 OCT 2023 REGS	3.5
US TREASURY N/B 1.875 15 FEB 2032	2.9
UNITED KINGDOM GILT 4.25 07 JUN 2032 REGS	2.8
US TREASURY N/B 2.75 15 AUG 2032	2.7
BUONI POLIENNALI DEL TES 2.5 01 DEC 2032 SER:10Y REGS	2.5
US TREASURY N/B 1.75 15 AUG 2041	2.1

## Portfolio Breakdown

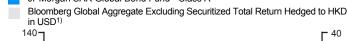
Sector



#### **Performance**

Cumulative Performance (%)

JPMorgan SAR Global Bond Fund - Class A





	1 month	1 year	3 years	5 years	launch	date
Class A	-1.3	-10.8	-8.2	-0.3	111.8	17/09/982)
Benchmark (in USD) <sup>1)</sup>	-1.2	-10.9	-7.1	2.7	156.1	

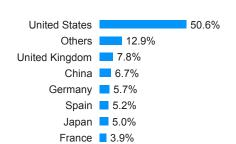
## Calendar Year Performance (%)

	2017	2018	2019	2020	2021	2022YTD
Class A	2.6	0.4	8.1	5.0	-1.9	-10.8
Benchmark (in USD)1)	3.1	1.7	8.7	5.8	-1.4	-10.9

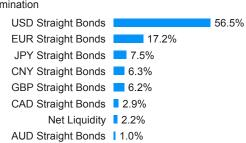
Net Liquidity 2.2%

Other Straight Bonds | 0.3%

Market



Currency of Denomination



1)Formerly known as Barclays Global Aggregate ex Securitised Total Index (USD hedged). From launch to 31.03.00, Citigroup World Government Bond Total Index (USD hedged). From 01.04.00 to 30.06.02, Citigroup World Government Bond Total Index (50% USD hedged). From 01.07.02 to 30.09.14, Barclays Global Aggregate Total Index (25% USD hedged). Before 25.07.22, Bloomberg Global Aggregate ex Securitized Total Index (100% USD Hedged). 2)Class A launch date. Class B launched on 17.07.00. Class C launched on 02.11.15. Unless stated otherwise, all information as at the last valuation date of the previous month. Source: J.P. Morgan Asset Management/Bloomberg (NAV to NAV in denominated currency). Any overweight in any investment holding exceeding the limit set out in the Investment Restrictions was due to market movements and will be rectified shortly. It should be noted that due to the difference of the fund domiciles the valuation points used by the Unit Trust range and SICAV range of funds for fair valuation (where applied) may vary. For details please refer to the respective offering document(s).

Investment involves risk. Past performance is not indicative of future performance. Funds which are invested in emerging markets and smaller companies may also involve a higher degree of risk and are usually more sensitive to price movements. Please refer to the offering document(s) for details, including the risk factors. This document has not been reviewed by the SFC. Issued by JPMorgan Funds (Asia) Limited.

For more information, please contact J.P. Morgan Pension Services Tel: 2978 7588 Fax: 2868 4409 Email: jpm.pension@jpmorgan.com or visit am.jpmorgan.com/hk today.